

VIETNAM DAILY

[Market Commentary]

Vietnam stock market rallied with a slight decrease in liquidity, led by banks and insurance stocks

[Futures/ETFs]

Futures fell in line with the cash market

[Market Movers]

PNJ, VHC

November 9, 2022

		Chg
	Index	(%, bp)
Ho Chi Minh	985.59	+0.40
VN30	979.68	-0.04
VN30 futures	959.00	-1.35
Hanoi	201.39	+0.81
HNX30	328.10	+0.75
UPCoM	72.20	-0.11
USD/VND	24,869	+0.06
10-yr govt bond (%)	4.91	+1
Overnight rate (%)	5.34	+47
Oil (WTI, \$)	88.59	-0.36
Gold (LME, \$)	1,711.69	-0.04



Market Commentary

VNIndex 985.59P (+0.40%) Volume (mn shrs) 583.1 (+19.3%) Value (U\$mn) 417.9 (+0.1%)

HNXIndex 201.39P (+0.81%)
Volume (mn shrs) 47.0 (-17.5%)
Value (U\$mn) 27.3 (+0.5%)

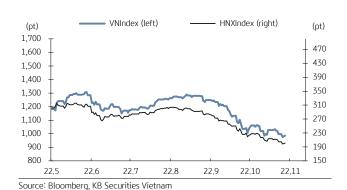
UPCoM 72.20P (-0.11%)
Volume (mn shrs) 17.7 (-16.0%)
Value (U\$mn) 8.1 (-23.6%)

Net foreign buy (U\$mn) +27.3

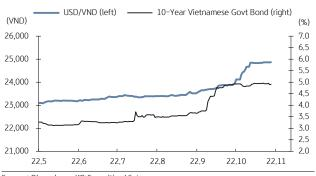
Vietnam stock market rallied with a slight decrease in liquidity, led by banks and insurance stocks. Foreign investors were net buyers focusing on the VNFIN LEAD ETF (FUESSVFL, +1.9%), Vinhomes (VHM, +1.7%) and Bank for Investment & Development (BID, +3.6%).

The Ministry of Transport is consulting related authorities about the detailed planning for ports from 2021 to 2030, vision to 2050. The plan mentions that Vietnam port system needs an investment of up to VND400,000 billion, which should be mobilized mainly from non-budget sources and corporate capital. Logistics shares Hai An Transport & Stevedoring (HAH, +2.9%) and DoanXa Port (DXP, +1.1%) gained thanks to the news.

VN Index & HNX Index

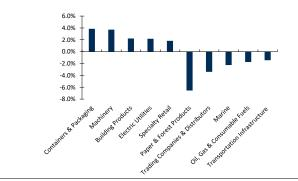


USD/VND & 10-year government bond rates



Source: Bloomberg, KB Securities Vietnam

VN Index sector performance



Source: Bloomberg, KB Securities Vietnam

Vietnam - 3-mth cumulative net foreign buy



Source: FiinPro, KB Securities Vietnam

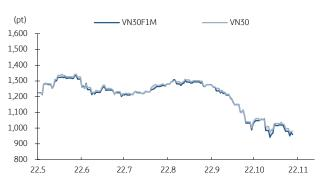
Futures/ETFs

VN30 979.68P (-0.04%)
VN30 futures 959.0P (-1.35%)
Open 976.9P
High 988.0P
Low 955.5P

Futures fell in line with the cash market. The basis opened at -6.09bps and then widened before closing at the low of -20.69. Trading volumes were lighter.

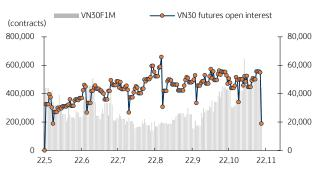
Contracts 414,028 (-5.9%)

VN30 futures & VN30 index



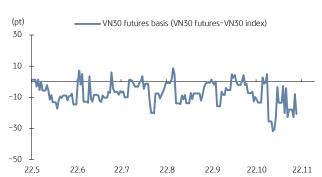
Source: Bloomberg, KB Securities Vietnam

VN30 futures volume & open interest



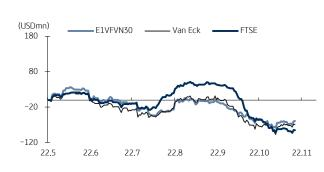
Source: Bloomberg, KB Securities Vietnam

Front month VN30 futures basis



Source: Bloomberg, KB Securities Vietnam

Vietnam ETFs - 3-mth cumulative net buy

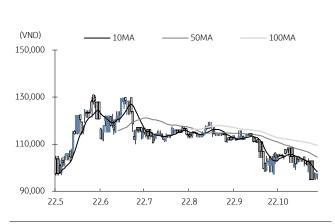


Source: FiinPro, KB Securities Vietnam

3 ★ KB Securities | VIETNAM

Market Movers

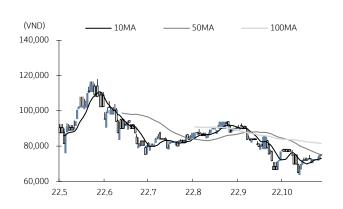
Phu Nhuan Jewelry (PNJ)



Source: Bloomberg, KB Securities Vietnam

- PNJ closed up 0.41% to VND97,300.
- PNJ passed the plan to issue more than 82 million bonus shares (shareholders who own every three shares will receive a new share). The issuance time should be in 4Q this year or the 1Q23, after PNJ gets the approvals from the State Securities Commission.
- After the issuance, PNJ's charter capital should increase from VND2,276 billion to VND3,096 billion.

Vinh Hoan Corp (VHC)



Source: Bloomberg, KB Securities Vietnam

- VHC closed flat at VND74,900.
- VHC's October export revenue reached VND1,014 billion (up 25% YoY or up 11% MoM). The rebound in revenue is attributable to the US and European markets (up 29% and 22% respectively), while export turnover to China decreased by 31%.

KBSV Model Portfolio

KBSV Research Team

Investment approach:

- Seeks to outperform the VN30 Index by identifying the most attractive stocks within our coverage universe over the next 3 months
- Employs a risk-managed exit strategy that sets a profit target of +30% and stop loss of -15%
- Uses an equal-active-weight (with monthly rebalancing method) approach that allocates 100% of the portfolio to stocks that, at times, can include a VN30 index ETF

	VN30 Index	Master Portfolio
Daily return	-0.04%	-0.27%
Cum. return	-8.51%	22.99%

Performance vs VN30 Index



KBSV domestic model portfolio

Ticker	Inclusion date	Close 22/11/09	Daily return (%)	Cumulative return (%)	M ain investment catalysts
NA - I- 11 - NA/ I - I					- Optimizing revenue from DMG & TGDD chains
Mobile World (MWG)	19/08/09	45,500	2.0%	-20.4%	- BHX expects to reach break-even point soon at stores and distribution centers
(IVI VVG)					- In the long term, BHX aims to capture 10-15% of the food retail market
Binh Son					- High crack spreads would boost BSR's revenue and profit
Refinery (BSR)	22/06/30	17,300	0.0%	-20.0%	- BSR has been conducting a feasibility report on upgrading & expanding the Dung Quat Refinery
Phu Nhuan					- Strong topline supported by transaction volumes (2018 +34%) & ASPs (2018 +5%)
Jewelry	19/03/22	97,300	0.4%	48.1%	- Strongest customer base to capture lucrative watch segment (5%of sales by 2022E)
(PNJ)					- Core business activities growing again after the "ERP" incident
					- NTC-3 is expected to be the main growth force in 2022
Nam Tan Uyen (NTC)	21/11/11	130,400	-1.2%	-12.5%	- Positive long-term outlook for industrial park industry
(NTC)					- Healthy financial structure
					- Office lease management & E-town Central occupancy generates stable cash flow
Refrig Elec Eng (REE)	18/10/11	69,000	-1.1%	129.1%	- Strategic investments in utility industry provides stable/long-term dividend stream
FPT Corp					- Software outsourcing foothold in Japan/US/Asia-Pacific/EU drives 25%overseas CAGR
(FPT)	18/09/06	74,000	1.0%	182.4%	- Telecoms stable 15%growth/solid subscriber growth & profitable Pay-TV from 2020E
(111)					- 20%+ earnings momentum by 2020E
V 5 1					- Building on strong earnings recovery in 2019 & optimistic outlook for 2020
Vietin Bank (CTG)	01/31/2020	24,450	2.5%	42.8%	- Growing expectations for capital increase in 2020 to offset loan-growth concerns
(010)					- Already improved asset quality and benign credit risks for 2020
					- Gain benefit from growing LNG demand
PV Gas (GAS)	20/12/11	116,400	1.7%	32.8%	- Expectation on global oil price recovery
(GAS)					- Attractive valuation
					- Steel consumption starts to rebound
Hoa Pha Group	19/12/04	13,000	-1.1%	60.3%	- Construction steel prices show signs of rising again
(HPG)					- Increased capacity from Dung Quat project helps HPG expand market share
Kinhbac City					- Strong pricing for upcoming land sales after Trang Due urban land sales in 4Q19
Development	20/03/09	14,200	-6.9%	159.5%	- Beneficiary of more production facilities from EU companies after EU-Vietnam FTA
(KBC)					- Re-location of supply chains from China after COVID-19 scare

Source: Bloomberg, KB Securities Vietnam

Market Monitors

Ho Chi Minh - Net foreign buys/sells

	Chg	For, own	Net buy
Ticker	(%)	(%, -1d)	(VND bn)
FUESSVFL	1.9%	95.4%	245.0
VHM	1.7%	23.0%	152.5
BID	3.6%	16.9%	74.5
MSN	1.2%	29.6%	50.1
POW	3.8%	3.1%	45.7
	Chg	For, own	Net sell
Ticker	(%)	(%, -1d)	(VND bn)
STB	-1.2%	20.1%	-284.3
KBC	-6.9%	14.9%	-49.4
HPG	-1.1%	18.5%	-54.4
KDC	1.6%	28.6%	-11.8
HDB	2.1%	18.1%	-17.8

Source: FiinPro, KB Securities Vietnam

Sectors - Top 5 best/worst weekly performance

	Chg	Key
Top 5 best performers	(%)	stocks
Containers & Packaging	6.2%	TDP, SVI, MCP, TPC
Gas Utilities	5.8%	GAS, PGD, PMG
Food Products	4.0%	VNM, MSN, KDC, VHC
Health Care Providers & Services	2.4%	TNH, JVC, VMD
Beverages	0.4%	SAB, BHN, SMB, SCD
	Chg	Key
Top 5 worst performers	(%)	stocks
Metals & Mining	-15.7%	HPG, HSG, NKG, KSB
Construction & Engineering	-12.7%	DIG, HDG, VCG, PC1
Commercial Services & Supplies	-12.2%	TLG, ILB, APC, ST8
Capital Markets	-10.1%	SSI, VND, HCM, VCI
Building Products	-10.0%	VGC, BMP, SHI, DAG

Source: Bloomberg, KB Securities Vietnam

Hanoi - Net foreign buys/sells

	Chg	For, own	Net buy
Ticker	(%)	(%, -1d)	(VND bn)
PVS	0.9%	12.4%	101.1
IDC	1.3%	0.4%	0.6
LHC	-3.8%	18.0%	0.3
TIG	5.0%	9.8%	0.2
VCS	-2.9%	3.0%	0.2
	Chg	For, own	Net sell
Ticker	(%)	(%, -1d)	(VND bn)
THD	-0.3%	1.2%	-0.5
APS	1.6%	0.8%	-0.2
PMC	9.1%	5.9%	-0.1
NSh	0.0%	0.3%	-0.0
SHS	0.0%	5.6%	-0.0

Source: FiinPro, KB Securities Vietnam

Sectors - Top 5 best/worst monthly performance

	Chg	Key
Top 5 best performers	(%)	stocks
Gas Utilities	14.1%	GAS, PGD, PMG
Food Products	9.5%	VNM, MSN, KDC, VHC
Banks	9.1%	VCB, BID, VPB, TCB
Insurance	5.1%	BVH, MIG, BIC, BMI
Air Freight & Logistics	3.5%	TMS, SCS, STG, ASG
	Chg	Key
Top 5 worst performers	(%)	stocks
Metals & Mining	-25.9%	HPG, HSG, NKG, KSB
Construction & Engineering	-23.3%	DIG, HDG, VCG, PC1
Building Products	-21.8%	VGC, BMP, SHI, DAG
Machinery	-20.4%	TCH, HHS, SRF, SHA
Real Estate Management &	-17.9%	VHM, VIC, NVL, BCM
Development		

Source: Bloomberg, KB Securities Vietnam

Vietnam - Focus stocks

Sector	Code	Company name	Price	Mkt cap (VNDbn,	Trading value	For avail	P/E	(X)	EPS CAGR	ROE	(%)	P/B	(X)		Performa	nce(%)	
Sector	Code	Company name	11106	(VNDBII, USDmn)	(VNDmn, USDmn)	(% - 1d)	20E	21E	(%)	20E	21E	20E	21E	1D	1W	1M	ΥT
	VIC	VINGROUP JSC	97,778	372,067 (16.170)	75,831 (3.1)	22.5	21.9	20.4	14.7	8.8	9.2	2.0	1.8	0.8	-3.1	-10.8	-4
	VHM	VINHOMES JSC	79,385	339,478 (14.753)	148,928 (6.1)	26.6	6.3	5.2	35.9	22.2	22.0	1.3	1.1	1.7	-0.8	-17.2	-4
Real	VRE	VINCOM RETAIL JS	34,850	79,190 (3.442)	35,377 (1.4)	17.8	22.3	15.9	-7.6	8.1	10.6	1.8	1.7	0.6	-1.6	-2.3	-
estate	NVL	NOVA LAND INVES	45,853	86,712 (3.768)	124,793 (5.1)	31.3	17.2	14.4	6.7	14.1	15.2	2.4	2.1	-6.9	-30.2	-38.9	-
	KDH	KHANGDIENHOUSE	28,347	19,167 (833)	46,171 (1.9)	11.6	10.2	9.8	13.7	13.0	12.4	1.2	1.1	0.0	-11.7	-18.8	
	DXG	DATXANH GROUP	21,130	12,594 (547)	113,670 (4.6)	13.9	7.3	5.8	-	10.4	11.5	0.6	0.5	3.2	-17.2	-30.6	
	VCB	BANK FOR FOREIGN	79,937	378,305	(3.4)	6.3	13.1	11.1	11.7	22.0	22.0	2.6	2.1	1.9	0.5	10.9	
	BID	BANK FOR INVESTM	34,507	174,556 (7.586)	55,413	12.7	12.7	10.2	-5.3	17.4	18.5	1.8	1.6	3.6	7.3	23.8	
	TCB	VIETNAM TECHNOLO	38,900	(5.925)	(8.4)	0.0	4.0	3.5	14.3	20.9	19.5	0.8	0.6	0.8	-3.4	-10.6	
	CTG	VIETNAM JS COMM	28,512	137,021 (5.955)	(6.2)	1.4	6.6	5.6	50.3	18.5	19.6	1.1	1.0	2.5	1.9	22.6	
Banks	VPB	VIETNAM PROSPERI	15,296	101,381 (4.406)	(9.7)	0.0	6.3	6.3	18.8	19.7	16.9	1.1	0.9	1.7	0.0	14.0	
	MBB	MILITARYCOMMERC	16,173	73,327 (3.187)	(8.5)	0.0	4.4	3.8	14.6	24.5	22.9	0.9	0.8	-1.5	-5.3	0.0	
	HDB	HDBANK	16,320	40,641 (1.766)	40,921 (1.7)	4.2	4.8	4.2	23.3	23.1	21.6	1.0	0.8	2.1	-10.0	-15.2	
	STB	SACOMBANK	18,600	33,548 (1.458) 28,732	351,988 (14.3) 74,012	14.0	7.6	2.5	26.5	12.5	24.9	8.0	0.6	-1.2	-3.8	-3.0	
	TPB	TIEN PHONG COMME	20,630	(1.249)	(3.0)	0.0	5.2	4.1	37.4	21.6	21.5	1.0	8.0	-1.5	-6.3	-9.6	
	EIB	VIETNAM EXPORT-I	18,500	(988)	38,315	0.2	13.1	11.2	27.3	16.0	16.2	1.7	1.5	-7.0	-18.1	-25.0	
Insurance	BVH	BAOVIETHOLDING	61,900	45,950 (1.997)	39,359 (1.6) 5,524	21.0	17.9	14.6	15.8	9.9	11.5	1.7	1.6	1.0	-1.3	6.4	
	BMI	BAOMINHINSURANC	22,250	2,439 (106) 19,947	(0.2)	14.2	10.2	9.1	9.1	12.8	13.6	1.1	1.0	-1.9	-13.9	-9.1	
	SSI	SSI SECURITIES C	20,676	(867) 9,108	(11.7)	55.4	8.9	8.2	-3.2	15.2	13.1	-	-	-0.7	-9.7	-11.3	
Securities	VCI	VIET CAPITAL SEC	21,154	(396)	178,995 (7.3)	71.9	-	-	-4.0	22.7	20.9	-	-	-2.9	-10.0	-3.3	
	HCM	HOCHI MINH CITY	22,265	8,907 (387)	100,155 (4.1)	52.4	-	-	-19.0	16.9	15.9	-	-	1.0	-2.6	5.4	
	VND	VNDIRECTSECURIT	6,983	5,734	(11.2)	27.2	-	-	36.3	27.0	25.6	-	-	-1.9	-13.6	-26.7	
	VNM	VIETNAM DAIRYP	109,000	227,805 (9.900)	153,279 (6.2)	42.1	19.6	17.5	4.0	27.2	29.5	4.9	4.7	-1.8	3.3	15.9	
Consumer	SAB	SAIGON BEER ALCO	192,500	123,447 (5.365)	28,478 (1.2)	36.9	23.7	20.5	7.3	22.4	22.9	4.9	4.3	8.0	0.5	-1.3	
staples	MSN	MASAN GROUP CORP	79,250	111,712 (4.855)	112,955 (4.6)	16.5	23.0	16.4	-51.9	14.5	17.6	3.2	2.8	1.2	7.4	6.7	
	HNG	HOANG ANH GIA LA	12,450	(600)	17,664 (0.7)	48.8	-	-	-	-	-	-	-	2.4	1.0	-13.2	
Industrials	ATC	VIETJET AVIATION	131,800	(3.001)	27,076 (1.1)	11.0	42.5	26.9	-88.5	7.5	16.4	-	-	0.2	-4.2	-12.5	
transport)	GMD	GEMADEPTCORP	33,100	9,976 (434) 5,308	37,101 (1.5)	10.8	15.3	13.8	-57.0	13.7	13.9	2.0	1.8	-2.4	-0.5	-4.1	
	CII	HOCHI MINH CITY	22,600	5,398	66,254 (2.7)	38.4	4.9	26.3	65.7	14.3	2.4	0.6	0.6	-1.7	-10.7	-20.8	
	ROS	FLC FAROS CONSTR	3,670	2,083 (091)	#N/A (#N/A)	46.4	-	-	-92.4	-	-	-	-	-	-	-	
Industrials (capital	GEX	GELEXGROUP JSC	15,802	10,411 (452)	148,519 (6.0)	37.7	-	-	-14.4	-	-	-	-	0.9	-9.2	-22.9	
goods)	CTD	COTECCONS CONSTR	73,200	5,438 (236)	21,055 (0.9)	3.6	30.4	6.1	-52.4	1.0	4.8	-	-	-1.8	-20.3	-29.3	
	REE	REE	51,826	18,419 (800)	41,989 (1.7)	0.0	9.7	9.6	-4.5	16.4	15.3	1.4	1.2	-1.1	-8.1	-6.1	

Source: Bloomberg, KB Securities Vietnam

7

ЖЫ KB Securities ⊢ VIETNAM

Vietnam - Focus stocks

Sector	Code	Company name	Price	Mkt cap (VNDbn,	Trading value	For avail	P/E	(X)	EPS CAG	ROE	(%)	P/B	(X)	Pe	rforma	ınce (%	o)
Sector	Code	Company name	riice	USDmn)	(VNDmn, USDmn)	(%, -1d)	20E	21E	R (%)	20E	21E	20E	21E	1D	1W	1M	YTD
	GAS	PETROVIETNAM GAS	90,100	172,447 (7.494)	40,303	46.1	15.9	16.9	-17.5	24.6	20.9	3.8	3.4	1.7	5.8	14.1	21.
Utilities	NT2	PETROVIETNAMNHO	22,850	6,578 (286)	33,381 (1.4)	31.4	8.9	8.8	-10.5	18.1	16.9	1.4	1.3	0.9	-10.5	-11.9	-12.
	PPC	PHA LAITHERMAL	26,200	8,400 (365)	1,223 (0.0)	34.1	15.4	7.0	-5.1	4.7	9.9	0.8	0.8	1.2	-9.4	-17.4	-45.
	HPG	HOA PHATGRP JSC	24,986	145,287 (6.314)	535,017 (21.7)	18.0	3.4	3.0	21.9	21.4	20.5	0.7	0.6	-1.1	-15.3	-26.1	-63.
	DPM	PETROVIETNAM FER	17,400	6,809 (296)	119,022 (4.9)	36.5	3.5	5.2	-0.5	40.1	23.5	1.2	1.1	0.8	1.8	2.4	- 16.
Materials	DCM	PETROCA MAU FER	13,650	7,226 (314)	148,058 (6.0)	46.5	4.6	7.0	-4.5	41.5	22.9	1.7	1.5	2.7	-0.5	6.8	- 18.
	HSG	HOA SEN GROUP	18,864	11,063 (481)	150,840 (6.1)	38.9	3.9	3.3	67.9	11.8	12.9	0.4	0.4	-2.9	-24.6	-20.8	-70.
	AAA	ANPHATBIOPLAST	12,864	3,138 (136)	18,569 (0.8)	97.2	-	-	17.2	-	-	-	-	1.4	-10.0	-13.4	-64.
	PLX	VIETNAM NATIONAL	56,100	68,375 (2.972)	29,463 (1.2)	4.6	19.2	10.4	-51.0	6.3	11.7	1.2	1.9	2.3	-1.4	-9.1	-46.
Energy	PVD	PETROVIETNAM DRI	17,727	9,854 (428)	170,163 (6.9)	39.9	121.7	15.7	- 11.9	0.3	4.2	0.6	0.6	-0.3	-2.0	-15.3	-24.
	PVT	PETROVIETTRANSP	17,900	5,793 (252)	26,577 (1.1)	35.9	7.4	7.4	2.2	13.1	12.2	-	0.7	1.2	0.3	-2.2	-27.
	MWG	MOBILEWORLDINV	46,500	65,024 (2.826)	160,796 (6.5)	0.0	12.0	8.8	14.4	24.5	28.2	2.2	1.8	2.0	-5.2	-15.7	-33.
	PNJ	PHUNHUANJEWELR	87,500	19,895 (865)	29,793 (1.2)	0.0	13.4	11.6	2.4	24.4	21.8	2.7	2.3	0.4	-3.8	-5.5	1
Consumer discretionary	YEG	YEAH1GROUP CORP	40,300	1,261 (055)	1,329 (0.1)	70.6	-	-	-	-	-	-	-	-7.0	-26.9	-45.3	-65.
	FRT	FPT DIGITAL RETA	18,800	2,227 (097)	142,691 (5.8)	30.3	16.7	13.3	-75.2	27.8	25.6	3.9	3.0	1.1	-3.5	17.8	12.
	PHR	PHUOC HOA RUBBER	61,900	8,387 (365)	24,183 (1.0)	34.6	6.8	5.6	41.2	29.6	25.2	1.6	1.4	1.4	0.0	- 11.7	-42.
Healthcare	DHG	DHGPHARMACEUTIC	100,300	13,114 (570)	(0.0)	45.4	13.2	12.2	10.7	21.3	20.6	2.5	2.3	0.0	-2.7	-0.4	-25.
	PME	PYMEPHARCOJSC	80,200	6,016 (261)	#N/A (#N/A)	11.7	-	-	1.6	-	-	-	-	-	-	-	
IT	FPT	FPTCORP	56,667	61,301 (2.664)	82,894 (3.4)	0.0	14.9	12.3	15.5	28.4	29.2	3.9	3.3	1.0	0.0	0.0	-4.

Source: Bloomberg, KB Securities Vietnam

KB SECURITIES VIETNAM RESEARCH

Nguyen Xuan Binh - Head of Research

binhnx@kbsec.com.vn

Equity

Duong Duc Hieu - Head of Equity Research

hieudd@kbsec.com.vn

Banks, Insurance & Securities

Nguyen Anh Tung – Senior Analyst

tungna@kbsec.com.vn

Nguyen Duc Huy - Analyst

huynd1@kbsec.com.vn

Real Estate, Construction & Materials

Pham Hoang Bao Nga - Senior Analyst

ngaphb@kbsec.com.vn

Nguyen Dinh Thuan – Analyst

thuannd@kbsec.com.vn

Oil & Gas, Utilities

Tieu Phan Thanh Quang - Analyst

quangtpt@kbsec.com.vn

Industrial Real Estate, Logistics

Nguyen Thi Ngoc Anh - Analyst

anhntn@kbsec.com.vn

Retails & Consumers

Pham Phuong Linh - Analyst

linhpp@kbsec.com.vn

Research Division

research@kbsec.com.vn

Macro/Strategy

Tran Duc Anh - Head of Macro & Strategy

anhtd@kbsec.com.vn

Macroeconomics & Banks

Le Hanh Quyen - Analyst

quyenlh@kbsec.com.vn

Strategy, Chemicals

Thai Huu Cong - Analyst

congth@kbsec.com.vn

Strategy, Fishery & Textiles

Tran Thi Phuong Anh - Analyst

anhttp@kbsec.com.vn

Support team

Nguyen Cam Tho - Assistant

thonc@kbsec.com.vn

Nguyen Thi Huong - Assistant

huongnt3@kbsec.com.vn

KB SECURITIES VIETNAM (KBSV)

Head Office:

Levels G, M, 2 & 7, Sky City Tower, 88 Lang Ha Street, Dong Da District, Hanoi, Vietnam Tel: (+84) 24 7303 5333 – Fax: (+84) 24 3776 5928

Hanoi Branch:

Level 1, VP Building, 5 Dien Bien Phu, Ba Dinh District, Hanoi, Vietnam Tel: (+84) 24 7305 3335 - Fax: (+84) 24 3822 3131

Ho Chi Minh Branch:

Level 2, TNR Tower Nguyen Cong Tru, 180–192 Nguyen Cong Tru Street, District 1, HCMC, Vietnam Tel: (+84) 28 7303 5333 – Fax: (+84) 28 3914 1969

Saigon Branch:

Level 1, Saigon Trade Center, 37 Ton Duc Thang, Ben Nghe Ward, District 1, HCMC, Vietnam Tel: (+84) 28 7306 3338 - Fax: (+84) 28 3910 1611

CONTACT INFORMATION

Institutional Client Center: (+84) 28 7303 5333 - Ext: 2656 Private Customer Care Center: (+84) 24 7303 5333 - Ext: 2276

Email: ccc@kbsec.com.vn Website: www.kbsec.com.vn

Investment ratings & definitions

Investment Ratings for Stocks

(based on expectations for absolute price gains over the next 6 months)

Buy:	Hold:	Sell:
+15% or more	+15% to -15%	-15% or more

Investment Ratings for Sectors

(based on expectations for absolute price gains over the next 6 months)

Positive:	Neutral:	Negative:
Outperform the market	Perform in line with the market	Undernerform the market

Opinions in this report reflect the professional judgment of the research analyst(s) as of the date hereof and are based on information and data obtained from sources that KBSV considers reliable. KBSV makes no representation that the information and data are accurate or complete and the views presented in this report are subject to change without prior notification. Clients should independently consider their own particular circumstances and objectives and are solely responsible for their investment decisions and we shall not have liability for investments or results thereof. These materials are the copyright of KBSV and may not be reproduced, redistributed or modified without the prior written consent of KBSV. Comments and views in this report are of a general nature and intended for reference only and not authorized for use for any other purpose.